G0665.11-113-11-R0 ACOUSTICAL PERFORMANCE TEST REPORT ASTM E 90, ASTM E 492, ASTM E 2179

Rendered to

PROTECTO WRAP COMPANY

Series/Model: Protecto Wrap Whispermat LVT

Specimen Type: Concrete Slab - 152 mm

Overall Size: 3023 mm by 3632 mm

STC 50IIC 54ΔIIC 23

Test Specimen Identification:

Floor Topping: 12.1 mm KRAUS ALACANTI KPLA10001 Charleston Hickory Laminated Wood

Floor Underlayment: 1.8 mm Protecto Wrap Whispermat LVT

Floor Slab: 152 mm Concrete Slab

Reference should be made to Intertek-ATI Report G0665.11-113-11 for complete test specimen description. This page alone is not a complete report.

Acoustical Performance Test Report

PROTECTO WRAP COMPANY 1955 South Cherokee Street Denver, Colorado 80223

 Report
 G0665.11-113-11

 Test Date
 07/11/16

 Report Date
 05/10/18

Project Scope

This report is a reissue of the original Report No. G0665.03-113-11 and is rendered to Protecto Wrap Company through written authorization. A summary of the results is listed in the Test Results section, and the complete test data is included as attachments to this report. The original client provided the test specimen.

Test Methods

The acoustical tests were conducted in accordance with the following standards. The equipment listed in the attachments meets the requirements of the following standards.

ASTM E 90-09, Standard Test Method for Laboratory Measurement of Airborne Sound Transmission Loss of Building Partitions

ASTM E 413-10, Classification for Rating Sound Insulation

ASTM E 492-09(2016)e1, Standard Test Method for Laboratory Measurement of Impact Sound Transmission Through Floor-Ceiling Assemblies Using the Tapping Machine

ASTM E 2179-03(2016), Standard Test Method for Laboratory Measurement of the Effectiveness of Floor Coverings in Reducing Impact Sound Transmission Through Concrete Floors

ASTM E 989-06 (2012), Classification for Determination of Impact Insulation Class (IIC)

ASTM E 2235-04 (2012) Standard Test Method for Determination of Decay Rates for Use in Sound Insulation Test Methods

Test Procedure

All testing was conducted in the VT test chambers at Intertek-ATI located in York, Pennsylvania. The microphones were calibrated before conducting the tests.

The airborne transmission loss test was conducted in accordance with the ASTM E 90 test method using the single direction method. Two background noise sound pressure level and five sound absorption measurements were conducted at each of five microphone positions. Four sound pressure level measurements were made simultaneously in both rooms, at each of five microphone positions.

Test Procedure (Continued)

The impact sound transmission test was conducted in accordance with the ASTM E 492 test method. Two background noise sound pressure level, two sound pressure level measurements with the tapping machine operating at each position specified by ASTM E 492, and five sound absorption measurements were conducted at each of five microphone positions.

The delta impact insulation test was conducted in accordance with ASTM E 2179 test method. In addition to the impact sound transmission test, two sound pressure level measurements with the tapping machine operating at each position specified by ASTM E 492 with only the concrete slab installed.

The air temperature and relative humidity conditions were monitored and recorded during all measurements.

Test Conditions

Source Room		Receive Room	Room		
Average Temperature	21.9°C	Average Temperature	22.4°C		
Average Relative Humidity	55%	Average Relative Humidity	61%		

Test Calculations

The STC (Sound Transmission Class), IIC (Impact Insulation Class), and Δ IIC (Delta Impact Insulation Class) ratings were calculated in accordance with ASTM E 413, ASTM E 989, and ASTM E 2179, respectively.

Test Specimen Materials and Installation Details

Material	Dimensions (mm)	Thickness (mm)	Manufacturer and Series	Quantity	Average Weight
Laminated Wood	3023 by 3623	12.1	KRAUS ALACANTI KPLA10001 Charleston Hickory	10.98 m²	10.09 kg/m²
Lammated Wood	Note: Loose laid				
XVII.	914 by 3048	1.8	Protecto Wrap	10.98 m²	0.76 kg/m²
Whispermat LVT	Note: Loose laid				
G , GI I	3023 by 3632	152.0	N/A	10.98 m²	366.18 kg/m²
Concrete Slab			alled in a test frame flush to the source	room.	

Comments

The total weight of the floor/ceiling assembly was 4139.8 kg. Intertek-ATI will store samples of the test specimen for four years. Photographs of the test specimen are included in the attachments. A drawing of the test specimen is included in the attachments.

Page 3 of 4

This report is reissued in the name of Protecto Wrap Company through written authorization from the original report holder. The original Report No. is G0665.03-113-11.

Intertek-ATI will service this report for the entire test record retention period. Test records, such as detailed drawings, datasheets, representative samples of test specimens, or other pertinent project documentation, will be retained by Intertek-ATI for the entire test record retention period. The test record retention period ends four years after the test date.

This report does not constitute certification of this product nor an opinion or endorsement by this laboratory. It is the exclusive property of the client so named herein and relates only to the specimen tested. This report is intended to help in the client's quality assurance program, but it does not represent a continuous or exhaustive evaluation of the specimen tested or of other products or materials that were not evaluated. The statements and data provided herein do not constitute approval, disapproval, certification, or acceptance of performance or materials.

This report may not be reproduced, except in full, without the written approval of Intertek-ATI.

FOR INTERTEK-ATI:	
Cody R. Snyder	Jordan Strybos
Technician I - Acoustical Testing	Project Manager - Acoustical Testing

Attachments (9 Pages): This report is complete only when all attachments are included.

^{*} Stated by Client/Manufacturer N/A - Non Applicable

Revision Log

Revision	Date	Page(s)	Description
			Original Report Issue - Reissue of
R0	05/10/18	N/A	Report No. G0665.03-113-11 in the
			name of Protecto Wrap Company.

Attachments

Instrumentation

Instrument	Manufacturer	Model	ATI Number	Date of Calibration	
Data Acquisition Unit	National Instruments	PXI-1033	65124	06/16 *	
Microphone Calibrator	Norsonic	1251	INT00127	01/16	
Receive Room Microphone	PCB Piezontronics	378B20	63748	06/16	
Receive Room Microphone	PCB Piezotronics	378B20	63744	06/16	
Receive Room Microphone	PCB Piezotronics	378B20	63745	06/16	
Receive Room Microphone	PCB Piezotronics	378C20	65617	06/16	
Receive Room Microphone	PCB Piezotronics	378B20	63747	06/16	
Receive Room Environmental Indicator	Comet	T7510	63810 63811	10/15 10/15	
Source Room Microphone	PCB Piezotronics	378B20	63738	05/16	
Source Room Microphone	PCB Piezotronics	378B20	63739	05/16	
Source Room Microphone	PCB Piezotronics	378B20	63740	05/16	
Source Room Microphone	PCB Piezotronics	378B20	63742	05/16	
Source Room Microphone	Scantek	378B20	63741	05/16	
Source Room Environmental Indicator	Comet	T7510	63812	11/15	
Tapping Machine Look Line s.r.l.		EM50 (TM50)	65351	02/16	

^{*} The calibration frequency for this equipment is every two years per the manufacturer's recommendation.

Test Chambers

VT Receive Room Volume	158.86 m³
VT Source Room Volume	190 m³



AIRBORNE SOUND TRANSMISSION LOSS

ASTM E 90

Test Date	07/11/16
Data File No.	G0665.03
Client	Protecto Wrap Company
Description	12.1 mm KRAUS ALACANTI KPLA10001 Charleston Hickory Laminated Wood, 1.8 mm Protecto Wrap Whispermat LVT, 152 mm Concrete Slab
Specimen Area	10.98 m ²
Technician	Cody R. Snyder

Freq	Background	Absorption	Source	Receive	Specimen	95%	Number
Freq	SPL	Absol ption	SPL	SPL	TL	Confidence	of
(Hz)	(dB)	(m²)	(dB)	(dB)	(dB)	Limit	Deficiencies
80	35.8	15.0	109	67	42	3.60	-
100	33.5	13.1	106	67	40	1.80	-
125	37.3	9.3	105	69	38	1.10	0
160	30.1	8.7	108	73	36	2.00	1
200	26.1	11.1	105	72	32	1.80	8
250	27.8	10.4	103	65	38	0.90	5
315	25.3	9.1	105	65	41	0.50	5
400	19.3	8.0	104	61	45	0.60	4
500	24.5	7.3	104	54	52	0.50	0
630	20.1	7.3	105	52	56	0.30	0
800	18.6	7.0	105	48	60	0.50	0
1000	15.9	6.8	104	44	64	0.40	0
1250	21.3	6.9	105	42	66	0.30	0
1600	12.5	7.0	105	40	67	0.40	0
2000	7.5	7.7	104	39	68	0.40	0
2500	8.0	8.8	103	36	68	0.30	0
3150	10.1	10.0	103	34	70	0.50	0
4000	9.7	11.5	104	33	72	0.50	0
5000	9.1	13.8	104	32	71	0.70	-
6300	9.4	18.0	98	27	69	0.70	-
8000	11.3	24.1	97	19	75	0.90	-
10000	11.6	30.1	92	10	79	0.80	-

STC Rating 50 (Sound Transmission Class)

Deficiencies 23 (Sum of Deficiencies)

Notes:

¹⁾ Receive Room levels less than 5 dB above the Background levels are highlighted in yellow.

²⁾ Specimen TL levels listed in red indicate the lower limit of the transmission loss.

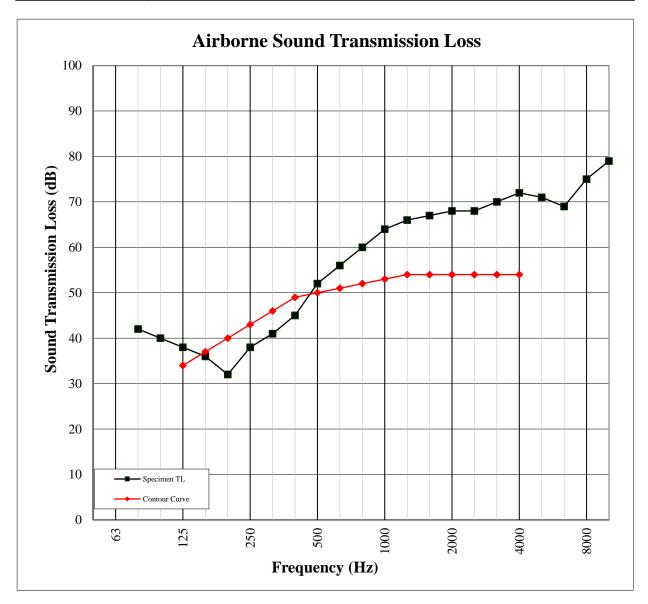
³⁾ Specimen TL levels listed in green indicate that there has been a filler wall correction applied



AIRBORNE SOUND TRANSMISSION LOSS

ASTM E 90

Test Date	07/11/16
Data File No.	G0665.03
Client	Protecto Wrap Company
Description	12.1 mm KRAUS ALACANTI KPLA10001 Charleston Hickory Laminated Wood, 1.8 mm Protecto Wrap Whispermat LVT, 152 mm Concrete Slab
Specimen Area	10.98 m ²
Technician	Cody R. Snyder



ATI 00614 Revised 02/09/15 Page 3 of 9



IMPACT SOUND TRANSMISSION

ASTM E 492

Test Date	07/11/16
Data File No.	G0665.03
Client	Protecto Wrap Company
Description	12.1 mm KRAUS ALACANTI KPLA10001 Charleston Hickory Laminated Wood, 1.8 mm Protecto Wrap Whispermat LVT, 152 mm Concrete Slab
Specimen Area	10.98 m ²
Technician	Cody R. Snyder

Euros	De aleguere d CDI	A becometical	Normalized Impact	95%	Number	
Freq	Background SPL	Absorption	SPL	Confidence	of	
(Hz)	(dB)	(m^2)	(dB)	Limit	Deficiencies	
80	37.4	15.2	52	4.7	-	
100	36.8	11.4	54	1.9	0	
125	37.5	9.8	56	2.0	0	
160	30.8	9.1	61	1.2	3	
200	25.8	10.9	66	1.5	8	
250	27.3	10.8	65	0.6	7	
315	23.9	9.0	63	1.1	5	
400	19.8	7.8	61	0.6	4	
500	25.6	7.3	55	0.7	0	
630	20.8	7.1	52	0.5	0	
800	18.4	6.8	48	0.8	0	
1000	15.2	6.8	44	0.5	0	
1250	15.6	6.9	40	0.4	0	
1600	9.4	7.1	36	0.6	0	
2000	4.8	7.8	33	0.7	0	
2500	4.5	8.8	27	0.5	0	
3150	4.1	10.0	22	0.9	0	
4000	4.7	11.3	17	1.2	-	
5000	5.2	13.7	11	1.3	-	
6300	5.8	17.9	9	0.9	-	
8000	6.2	24.5	9	0.7	-	
10000	6.4	30.2	10	0.8	-	

IIC Rating54(Impact Insulation Class)Deficiencies27(Sum of Deficiencies)

Note: Receive Room levels less than 5 dB above the Background levels are highlighted in yellow.

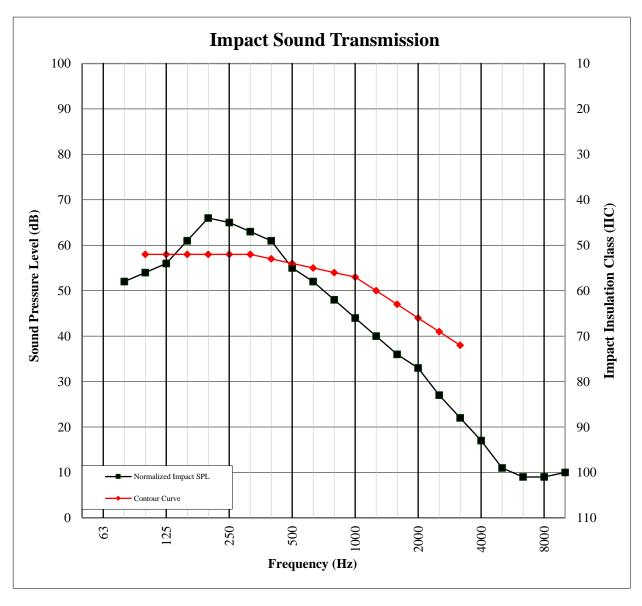
ATI 00615 Revised 02/09/15



IMPACT SOUND TRANSMISSION

ASTM E 492

Test Date	07/11/16
Data File No.	G0665.03
Client	Protecto Wrap Company
Description	12.1 mm KRAUS ALACANTI KPLA10001 Charleston Hickory Laminated Wood, 1.8 mm Protecto Wrap Whispermat LVT, 152 mm Concrete Slab
Specimen Area	10.98 m ²
Technician	Cody R. Snyder



ATI 00615 Revised 02/09/15



DELTA IMPACT INSULATION

ASTM E 2179

Test Date	07/11/16
Data File No.	G0665.03
Client	Protecto Wrap Company
Description	12.1 mm KRAUS ALACANTI KPLA10001 Charleston Hickory Laminated Wood, 1.8 mm Protecto Wrap Whispermat LVT, 152 mm Concrete Slab
Specimen Area	10.98 m ²
Technician	Cody R. Snyder

Freq	Bkgrd	Absorption	Normalized	95%	Normalized	95%	Resulting	No. of
	SPL	(Square	Impact SPL	Conf	Impact SPL	Conf	Array	Defici-
(Hz)	(dB)	Meters)	BARE (dB)	Limit	SPEC (dB)	Limit	$L_{\text{ref,c}}$	encies
100	36.8	11.4	56.4	1.5	54.5	1.0	65	4
125	37.5	9.8	57.7	1.4	56.4	0.3	66	5
160	30.8	9.1	62.2	1.9	60.9	1.9	67	6
200	25.8	10.9	70.3	2.1	66.4	2.0	65	4
250	27.3	10.8	68.2	1.4	64.6	2.2	65	4
315	23.9	9.0	68.0	1.5	63.1	1.9	65	4
400	19.8	7.8	69.0	0.9	61.0	0.8	62	2
500	25.6	7.3	67.5	1.6	55.2	1.6	58	0
630	20.8	7.1	69.6	1.1	51.6	2.2	53	0
800	18.4	6.8	71.2	2.9	47.8	0.8	48	0
1000	15.2	6.8	71.5	4.5	43.8	0.3	44	0
1250	15.6	6.9	71.8	5.5	40.5	0.8	41	0
1600	9.4	7.1	72.6	6.9	35.8	1.0	35	0
2000	4.8	7.8	73.3	4.7	33.1	0.6	32	0
2500	4.5	8.8	73.1	2.8	27.0	1.0	26	0
3150	4.1	10.0	72.7	2.8	22.3	0.3	22	0

ΔIIC Rating 23 (Delta Impact Insulation Class)

Deficiencies 29 (Sum of Deficiencies)

Note: Receive Room levels less than 5 dB above the Background levels are highlighted in yellow.

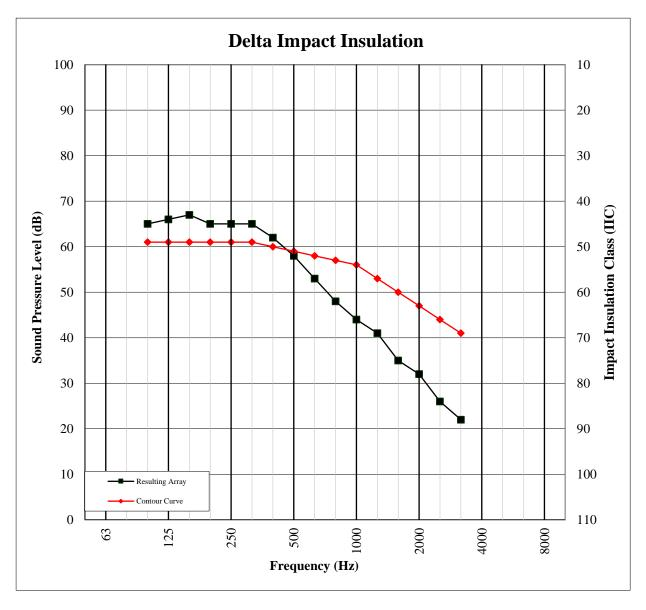
ATI 00756 Revised 02/09/15



DELTA IMPACT INSULATION

ASTM E 2179

Test Date	07/11/16
Data File No.	G0665.03
Client	Protecto Wrap Company
Description	12.1 mm KRAUS ALACANTI KPLA10001 Charleston Hickory Laminated Wood, 1.8 mm Protecto Wrap Whispermat LVT, 152 mm Concrete Slab
Specimen Area	10.98 m ²
Technician	Cody R. Snyder



ATI 00756 Revised 02/09/15

Photographs




Source Room View of Test Specimen Installation



Receive Room View of Test Specimen Installation

Drawing



- 1-Floor Topping
- 2-Underlayment 3-Concrete Slab